



7th Annual Practical Software and Systems Measurement Users' Group Conference Keystone, CO July 16, 2003

Dr. Barry W. Boehm – USC Center for Software Engineering



Workshop Agenda

```
Day 1 (1:30 AM - 5:00 PM 7/16)
    Next-level tutorial
    Review of drivers
    SE Sizing discussion
    Tool demo
Day 2 (8:30 AM – 4:30 PM 7/17)
    Action item review from February meeting
    Discussion of key driver issues
    Data collection form
    Data collection lessons learned
    Possible data sources
    COSYSMO Trade Study
    Delphi exercise
```



USC-CSE Affiliates (34)

- Commercial Industry (15)
 - Daimler Chrysler, Freshwater Partners, Galorath, Group Systems.Com, Hughes, IBM, Cost Xpert Group, Microsoft, Motorola, Price Systems, Rational, Reuters Consulting, Sun, Telcordia, Xerox
- Aerospace Industry (6)
 - BAE, Boeing, Lockheed Martin, Northrop Grumman, Raytheon, SAIC
- Government (8)
 - DARPA, DISA, FAA, NASA-Ames, NSF, OSD/ARA/SIS, US Army Research Labs, US Army TACOM
- FFRDC's and Consortia (4)
 - Aerospace, JPL, SEI, SPC
- International (1)
 - Chung-Ang U. (Korea)

PSM – 7/16/03

*COSYSMO Contributors



COSYSMO Introduction

- Parametric model to estimate system engineering costs
- Includes 4 size & 14 cost drivers
- Covers full system engineering lifecycle
- Developed with USC-CSE Corporate Affiliate and INCOSE participation



Model Differences

COCOMO II

- Software
- Development phases
- 20+ years old
- 200+ calibration points
- 23 Drivers
- Variable granularity
- 3 anchor points
- Size is driven by SLOC

COSYSMO

- Systems Engineering
- Entire Life Cycle
- 2 years old
- ~3 calibration points
- 18 drivers
- Fixed granularity
- No anchor points
- Size is driven by requirements, I/F, etc

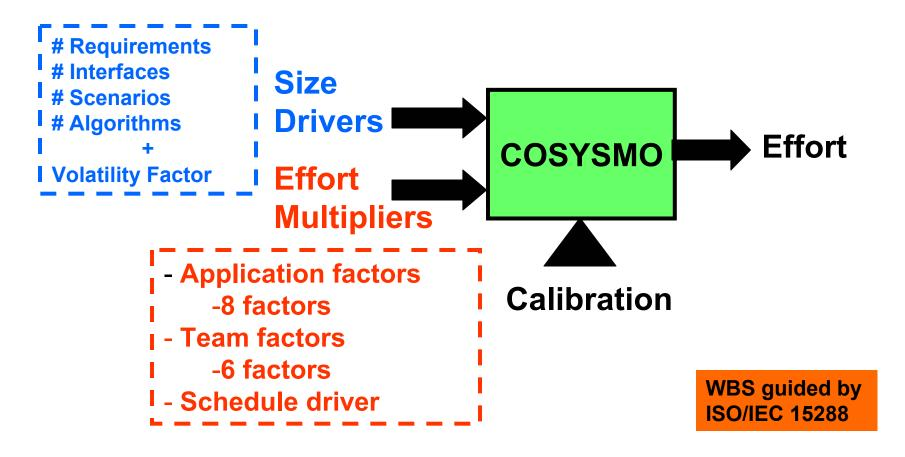


CMMI and SE Effort Estimation

- From CMMI-SE/SW/IPPD/SS, v1.1
- Level 2: Project Planning
- SP 1.4 Determine Estimates of Effort and Cost
 - Estimate effort and cost using models and/or historical data
- Level 2: Measurement and Analysis
- **SP 1.2 Specify Measures**
 - Estimates of actual measures of effort and cost (e.g., number of person hours)



COSYSMO Operational Concept





COCOMO-based Parametric Cost Estimating Relationship

$$PM_{NS} = A \cdot (Size)^{E} \cdot \prod_{i=1}^{n} EM_{i}$$

Where:

- **PM_{NS}** = effort in Person Months (Nominal Schedule)
- **A** = constant derived from historical project data
- Size = determined by computing the weighted average of the (4) size drivers
- E = could represent economy/diseconomy of scale, currently equals 1
 n = number of cost drivers (14)

EM = effort multiplier for the i_{th} cost driver. The geometric product results in an overall effort adjustment factor to the nominal effort.



4 Size Drivers

- **1. Number of System Requirements**
- 2. Number of Major Interfaces
- 3. Number of Operational Scenarios
- 4. Number of Critical Algorithms

• Each weighted by complexity, volatility, and degree of reuse



Number of System Requirements

This driver represents the number of requirements for the system-of-interest at a specific level of design. Requirements may be functional, performance, feature, or service-oriented in nature depending on the methodology used for specification. They may also be defined by the customer or contractor. System requirements can typically be quantified by counting the number of applicable "shall's" or "will's" in the system or marketing specification. Do not include a requirements expansion ratio – only provide a count for the requirements of the system-of-interest as defined by the system or marketing specification.

Easy	Nominal	Difficult			
- Well specified	- Loosely specified	- Poorly specified			
- Traceable to source	- Can be traced to source with some effort	- Hard to trace to source			
- Simple to understand	- Takes some effort to understand	- Hard to understand			
- Little requirements overlap	- Some overlap	- High degree of requirements overlap			
- Familiar	- Generally familiar	- Unfamiliar			
 Good understanding of what's needed to satisfy and verify requirements 	- General understanding of what's needed to satisfy and verify requirements	- Poor understanding of what's needed to satisfy and verify requirements			



14 Cost Drivers

Application Factors (8)

- 1. Requirements understanding
- 2. Architecture complexity
- 3. Level of service requirements
- 4. Migration complexity
- 5. Technology Maturity
- 6. Documentation Match to Life Cycle Needs
- 7. # and Diversity of Installations/Platforms
- 8. # of Recursive Levels in the Design



14 Cost Drivers (cont.)

Team Factors (6)

- 1. Stakeholder team cohesion
- 2. Personnel/team capability
- 3. Personnel experience/continuity
- 4. Process maturity
- 5. Multisite coordination
- 6. Tool support



Raytheon Data Collection Lessons Learned

SE Labor Accounting Collection and "Binning" are significant efforts

- Need to separate organizational reporting structure from EIA 632 / ISO/IEC 15288 SE tasks performed
 - Using all "SE Hours" from your SE organization may not be appropriate
 - There may be "SE Hours" from an outside group
- May need to map from a local, historical SE Labor "Binning" to COSYSMO
 - COSYSMO Prototype has a "Collection Mode" mapping example/vehicle
- SE Sizing (in progress) 5 Garland projects
 - Requirements and Major Interface counts relatively easy
 - Critical Algorithm and Operational Scenario counts seem more elusive



USC/Raytheon myCOSYSMO* Demo

Welcome to the USC-CSE COSYSMO prototype, version 1.11

We appreciate the sponsorship and continued support of INCOSE and the USC-CSE Industrial Affiliates

COSYSMO Model hours generated by the "SE Costing Mode" are not yet based upon validated data and are provided only for demonstration/visualization purposes. The "SE Costing Mode" and "SE Data Collection Mode" examples provided are just that --- only examples that are not related to one another.

> Worksheets that appear in the SE Costing Mode <u>only</u> have white banners, Worksheets that appear in the SE Data Collection Mode <u>only</u> have green banners, and... Worksheets common to <u>both</u> Modes have blue banners.

Click for SE Costing Mode (Example Only) Click for SE Data Collection Mode (Example Only)



COSYSMO Table of Contents (TOC)

The TOC is "Home Base" Conventions:

- Click on the grey buttons to get to the relevant worksheet(s)
- Return back to TOC from the grey button labeled "TOC" in ULH corner of each destination worksheet
- Grey fields mean user can input or potentially change the default values
- Formula worksheets are protected, but no password
- Extensive embedded notes mirroring current COSYSMO descriptions, driver selection criteria, etc.

Project X SE cost and schedule estimate example using COSYSMO vers. 1.11										
Model Assumptions & Notes Betting Started CO Repository	COSYSMO Table of Contents (TOC)									
SE Costing Inputs and Outputs	Navigation	Errors?	SE Sizing Artifacts Input	Navigation						
1. Executive Cost Summary	Go To		12a. REQ (No. of System Requirements)	Go To						
2. WBS and Size Definitions	Go To		Go To							
3. Estimation Assumptions	umptions Go To 12c. ALG (No. of Critical Algorithms)									
4. Parameters I	Go To		12d. SCN (No. of Operational Scenarios)	Go To						
5. Parameters II	Go To		12e. SP1 (Spare 1)	Go To						
6. Staffing Table and Charts	Go To		12f. SP2 (Spare 2)	Go To						
7. Labor Distribution	Go To		12g. SP3 (Spare 3)	Go To						
8a. Application Factors	Go To									
8b. Team Factors	Go To									
9. COSYSMO Model Computations	Go To									
10. Model Hours and Staffing per Phase	Go To									
11. Other Hours (Non-Model Sources of Effort)	Go To									
► ► Greetings Table of Contents / 1. Executive	Cost Summary /	2. WBS and I	Model Definition / 3. Project Assumptions / 4. Par	ameters I 🖌 5. Par						



4. Rate Cost Drivers - Application

тос	COSYSMO Application Factor Selection										See Embedded Comments for Descriptions and Selection Criteria	
COSYSMO Application Factor Description	ldentifier	Current Prod. Range	Suggested Prod. Range	VLOW (VL)	LOW (L)	NOM (N)	High (H)	vhigh (VH)	XHIGH (XH)	Rating Selected	Resulting Multiplier	Application Factor Rating Selection Comments
Requirements Understanding	RQMT	1.73	1.73	1.40	1.20	1.00	0.90	0.81	****	N	1.00	
Architecture Complexity	ARCH	1/66	1.66	1.28	1.14	1,00	0.88	0.77	****	N	1.00	
Level of Service (KPP) Requirements	LSVC	2.50	2.50	0.66	0.83	1.00	1,33	1.65	****	N	1.00	
Migration Complexity	MIGR	1.50	1.50	****	***	1.00	1.25	1.50	****	N	1.00	
No. and Diversity of Installations/Platforms	INST	1.50	1.50		***	1.00	1.25	1.50		N	1.00	
No. of Recursive Levels in the Design	REC	1.50	1.50	0.82	0.91	1.00	1.12	1.23	***	N	1.00	
Documentation to) Match Lifecycle Needs	роси	0.67	0.67	0.82	0.91	1.00	1.12	1.23		N	1.00	
Technology Maturity	ТМАТ	2.50	2.50	1.75	1.37	1.00	0.85	0.70		N	1.00	Select the Rating from the pullo that best represents the Rating
Productivity Range (PR) is The "Suggested" column has no immediate impact in the COSYSMO SE Costing Mode. However, for the COSYSMO SE Data Collection Mode, it serves as a means of collecting your inputs as to what you think the "Relative Degree of Influence" of this parameter should be based upon your overall experience (not specific to the past program being characterized). Degree of Influence" of this parameter on SE effort as currently If you agree with the "Current" number, do nothing. If you disagree, simply overwrite the current number with a new number n (n>1.0) in the appropriate cell. ▶ N / 4. Parameters I / 5. Parameters II / 6a. Staffing Table / 6b. Staffing Chart / 7. Labor Distribution / Local SE Data Repository 8a.											program being estimated in the Mode or in the SE Data Collectic Rating that best characterizes t program for which you are prov	

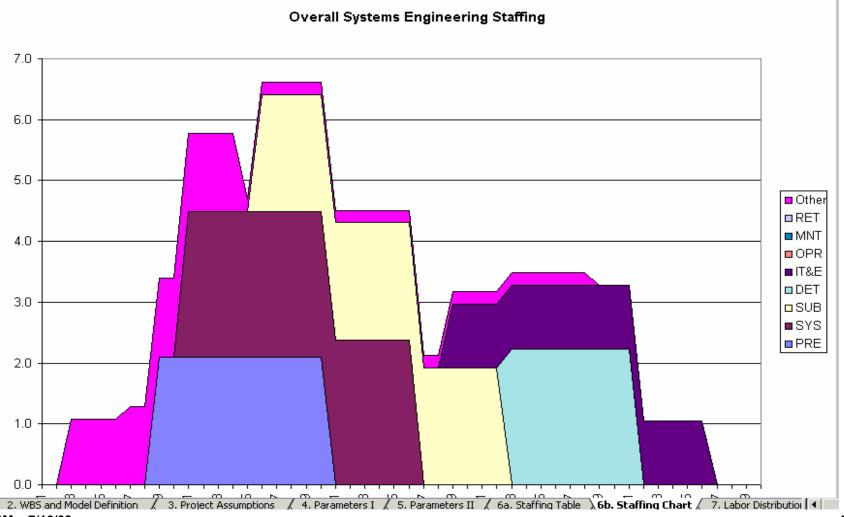


5. Estimate Size - Requirements

тос		v Equivalent REQ		1,000			This driver represents the number of requirements for the system-of-interest at a specific level of design. Requirements may be functional, performance, feature, or service-oriented in nature depending on the methodology used for specification. They may also be defined by the customer or contractor. System requirements can typically be quantified by counting the number of applicable "shall's" or "will's" in the system or marketing specification. Do not include a requirements expansion ratio – only provide a count for the requirements of the system-of-interest as defined by the system or marketing specification.							
New No. of System Requirements							Adapte	d No. of Sys						
New REG Complexi Scale	omplexity Scaling Probable Confidence N		Expected New REQ	Adapted REQ Complexity Scale	REQ Scaling Factor	Enter Most Probable Adapted REQ	Sizing Confidence level (H,M,L)	Expected Adapted REQ	REQ Adaptation Level	Total New Equivalent REQ	Comments			
Easy	0.50	0			0							0		
Nominal	Nominal 1.00 1,000 1,000				1,000							1,000		
Difficult	Difficult 4.00 0 0				0									
No. of System Requirem ents	Easy - Well specified - Traceable to	- Loosely			orly specified	Easy	0.50	0		0		0		
	Source - Simple to understand - Little requirements overlap	effort Simple to - Takes so nderstand to understa Little - Some over equirements		ne effort - Hard to understand nd		Nominal	1.00	0		0		0		
	- Familiar 10-3. Model-Ba	- General	-	- Unfa	amiliar el-Based DET H	ours / 10-	5. Model-B	ased IT&E Hour	s / 11. Ot	her Hours	12a, 5E 5iz;	e / 12b. SE S	ize 🖌 12c. SE Size 🖣	



9. *Time Phase the Estimate – Overall Staffing





Parametric Cost Model Critical Path

Usual # <u>Months</u>*

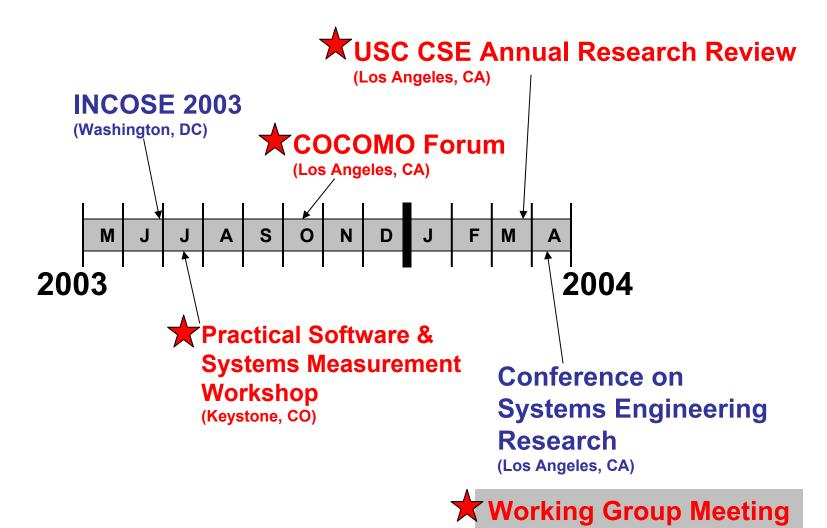
Critical Path Task

- 6 Converge on cost drivers, WBS
- 6 Converge on detailed definitions and rating scales
- 12 Obtain initial exploratory dataset (5-10 projects)
 - 6 Refine model based on data collection & analysis experience
 - 12+ Obtain IOC calibration dataset (30 projects)
 - 9 Refine IOC model and tool

*Can be shortened and selectively overlapped



Calendar of Activities: 2003/04





Workshop Agenda

```
Day 1 (1:30 AM - 5:00 PM 7/16)
    Next-level tutorial
    Review of drivers
    SE Sizing discussion
    Tool demo
Day 2 (8:30 AM – 4:30 PM 7/17)
    Action item review from February meeting
    Discussion of key driver issues
    Data collection form
    Data collection lessons learned
    Possible data sources
    COSYSMO Trade Study
    Delphi exercise
```



Questions or Comments?

Dr. Barry Boehm

boehm@sunset.usc.edu

Ricardo Valerdi

rvalerdi@sunset.usc.edu

Websites

http://sunset.usc.edu

http://valerdi.com/cosysmo